

# CAN YOU REDUCE VALIDATION EFFORT WHEN JOINTLY CALIBRATING GUTS MODELS FOR MULTIPLE SPECIES?



CAMBRIDGE ENVIRONMENTAL ASSESSMENTS

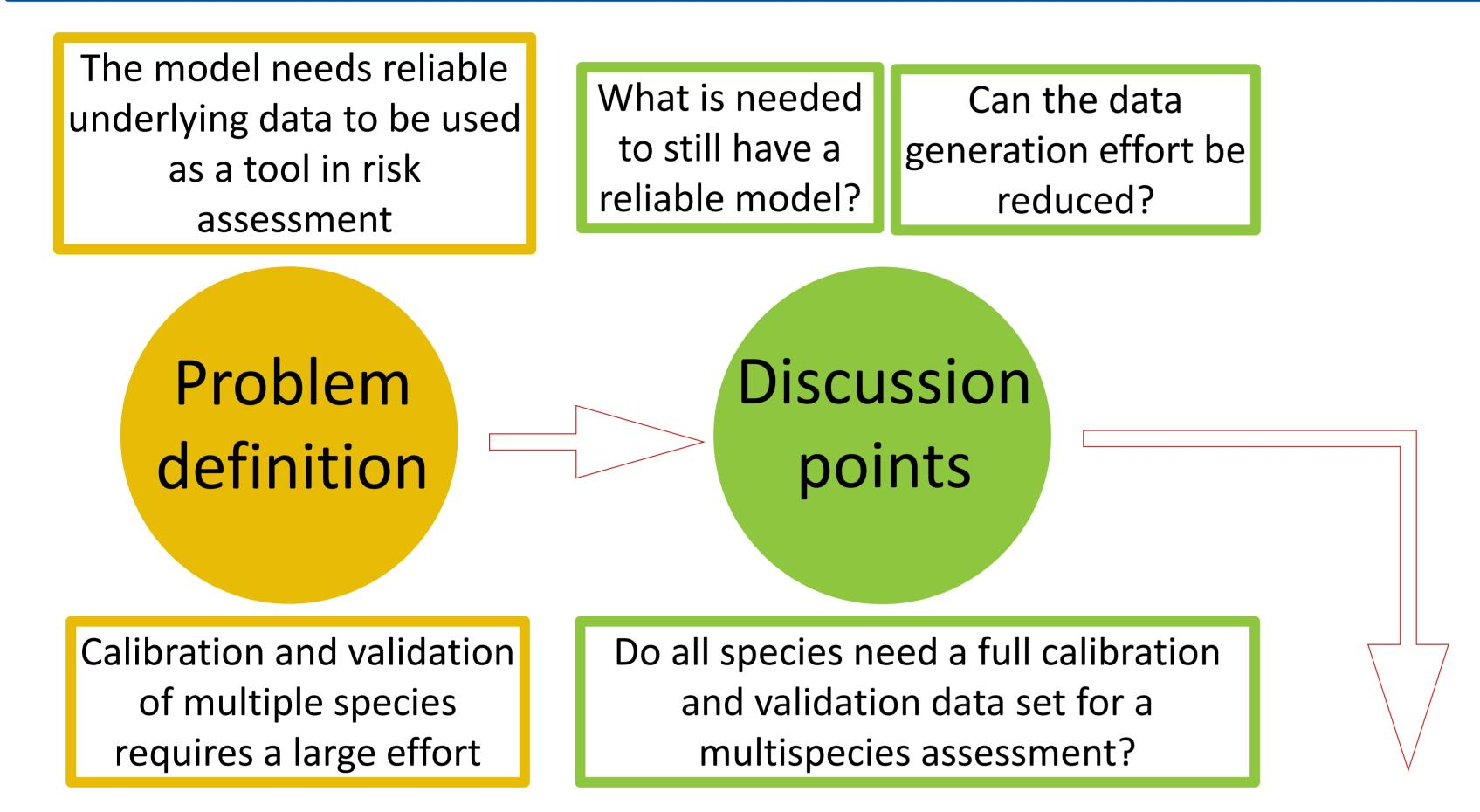
Hanna Schuster<sup>1</sup>, Andre Gergs<sup>2#</sup>, Thomas G. Preuss<sup>2</sup>, Nadine Taylor<sup>1</sup> <sup>1</sup>Cambridge Environmental Assessments, Boxworth, UK; <sup>#</sup>Corresponding author: <u>andre.gergs@bayer.com</u>

<sup>2</sup>Bayer AG, Research & Development, Crop Science, Effect Modelling, Monheim, Germany

# Background information

- In the EU, effect modelling has been included as an option for endpoint refinement in aquatic risk assessment for nearly 10 years (Tier IIC, EFSA Aquatic Guidance 2013<sup>1</sup>).
- The EFSA opinion on TKTD modelling<sup>2</sup> (2018) gives a detailed description of the models that are fit for purpose, their application and underlying data requirements.
- For lethal effects, there is a clear recommendation for the parameterization of the (reduced) General Unified Threshold models of Survival (GUTS).
- PPP (Plant Protection Product) Notifiers are very interested in the modelling approaches to solve higher tier risk assessment questions.
- However, effect modelling is often ultimately discarded as an approach due to the combination of uncertainties in regulatory acceptance and the high cost associated with calibration and validation experiments.
- The high costs are driven by the inability to use existing data sets for key species, as these do not include the necessary information for parameterization, and the number of species to be tested.

We want to propose (and open a discussion on) different options that can increase the certainty of the approach and reduce the experimental effort for multi-species assessment involving effect modelling.



### **BOX 1:** Main parameter of a GUTS-SD model<sup>2</sup>

### • Dominant rate k<sub>D</sub>

- The dominant rate constant links the external concentration of a chemical to the internal concentration of an organism.
- k<sub>D</sub> can be dominated by elimination or **damage** recovery.

## Threshold z

 z is a fixed parameter that describes when a hazard (chemical) results in mortality, i.e. once the internal damage threshold is exceeded

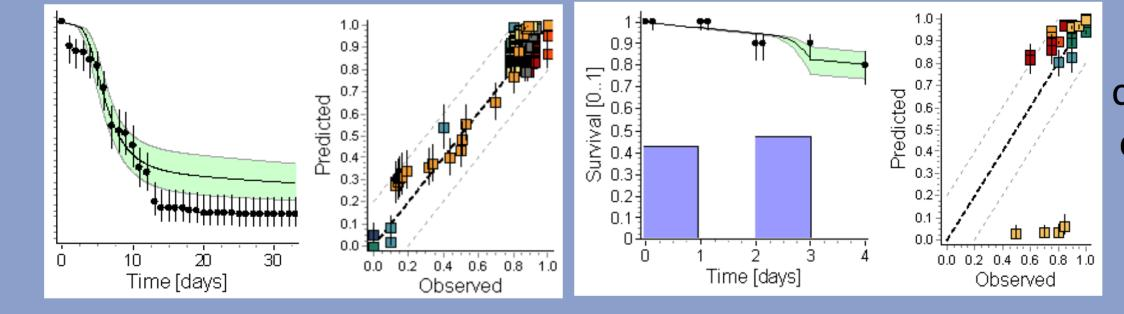
## Killing rate k<sub>k</sub>

- k<sub>k</sub> relates the probability of a mortality event to the scaled damage as it rises above the threshold z.
- Increased scaled damage increases mortality.

# Potential solutions

- To enable a GUTS model to predict toxicological outcomes and endpoints, it needs to be parameterized using compound and species-specific data -> Calibration
- To confirm if a model is running correctly and reliably, a second compound and species-specific data set must be used  $\rightarrow$  Validation

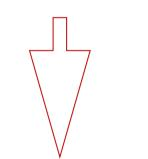
<u>Calibration of a model</u> cannot be circumvented without **compromising** the outcome of the risk assessment.



#### Validation of a model

could potentially be reduced, if assessing the same compound for multiple species, which is the usual process in regulatory risk assessment of PPPs.

Reduction of validation effort is only possible, if it is proven that the compound acts similar in the species.
The proof can be conducted by three different methods based on the calibration dataset.



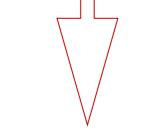
**Chemical/species characteristics** 

- A toxicokinetically driven dominant rate k<sub>D</sub> can be predicted by:
  - QSARs
  - Measured internal concentration
  - Surface to Volume Ratio of species or developmental stages<sup>3</sup>
- Requirements for this approach:
  - The other main parameters (BOX 1: threshold z



#### **Parameter correlations**

- The main GUTS-SD parameters were shown to correlate with each other across species<sup>4</sup>:
  - Killing rate k<sub>k</sub> correlates negatively with the threshold z
- Dominant rate  $k_{\rm D}$  correlates negatively with the killing rate  $k_{\rm k}$
- Requirements for this approach:
  - Correlations need to be confirmed in the calibration



### **Effect concentration (EC<sub>x</sub>) aggregation**

- Using confidence intervals (CI) to account for uncertainty of EC<sub>50</sub> values in an SSD approach<sup>5</sup>:
  - Highlights the uncertainty propagation from EC<sub>50</sub> to HC<sub>5</sub>
  - Highlights for which species uncertainty occurs
- Requirements for this approach:
  - Ability to group species by their overlapping CIs on

- and killing rate k<sub>k</sub>) considerably overlap. Species difference is solely by toxicokinetics (dominant rate k<sub>D</sub>)
- Validation effort could be reduced to 1 species
- Validation efforts could be made dependent on correlating parameters; e.g. for each parameter that is independent, additional species could be validated
- EC<sub>x</sub> values
- For SSDs, EC<sub>x</sub> CI values may overlap for one or more groups of species.
- Validation effort could be reduced to 1 species, if all GUTS-SD parameters correlate
   Validation effort could be reduced (e.g. to 2

### **Conclusion/discussion points/summary**

- We presented three approaches which would make efficient use of available data
- With all these approaches we move from statistical data interpretation into the testing of mechanistic hypothesis.

• Following these approaches would reduce efforts to generate and evaluate data for using TKTD models for a SSD and increase the certainty of the approach References: 1 EFSA PPR Panel (EFSA Panel on Plant Protection Products and their Residues) (2013). Scientific Opinion - Guidance on tiered risk assessment for plant protection products for aquatic organisms in edge-of-field surface waters. EFSA Journal 2013; 11(7): 3290.. 2 EFSA TKTD Opinion. 3 Gergs, A., Kulkarni, D., & Preuss, T. G. (2015). Body size-dependent toxicokinetics and toxicodynamics could explain intra-and interspecies variability in sensitivity. Environmental Pollution, 206, 449-455.. 4 Gergs, A., Rakel, K. J., Liesy, D., Zenker, A., & Classen, S. (2019). Mechanistic effect modeling approach for the extrapolation of species sensitivity. Environmental science & technology, 53(16), 9818-9825., 5 Charles, S., Wu, D., & Ducrot, V. (2021). How to account for the uncertainty from standard toxicity tests in species sensitivity distributions: An example in non-target plants. PloS one, 16(1), e0245071.

species), if z and k<sub>k</sub> correlate (GUTS-SD)